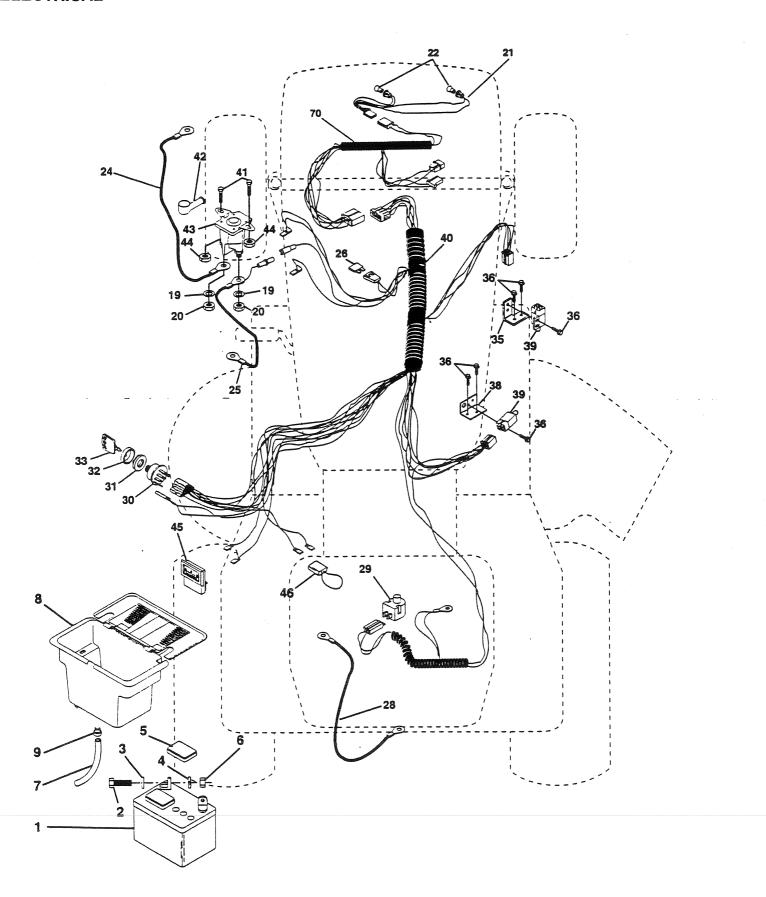


Illustrated Parts
List

LT 140

HC1442C 954002731

TRACTOR - MODEL NO. LT140 (HC1442C) PRODUCT NO. 954 00 27-31 ELECTRICAL

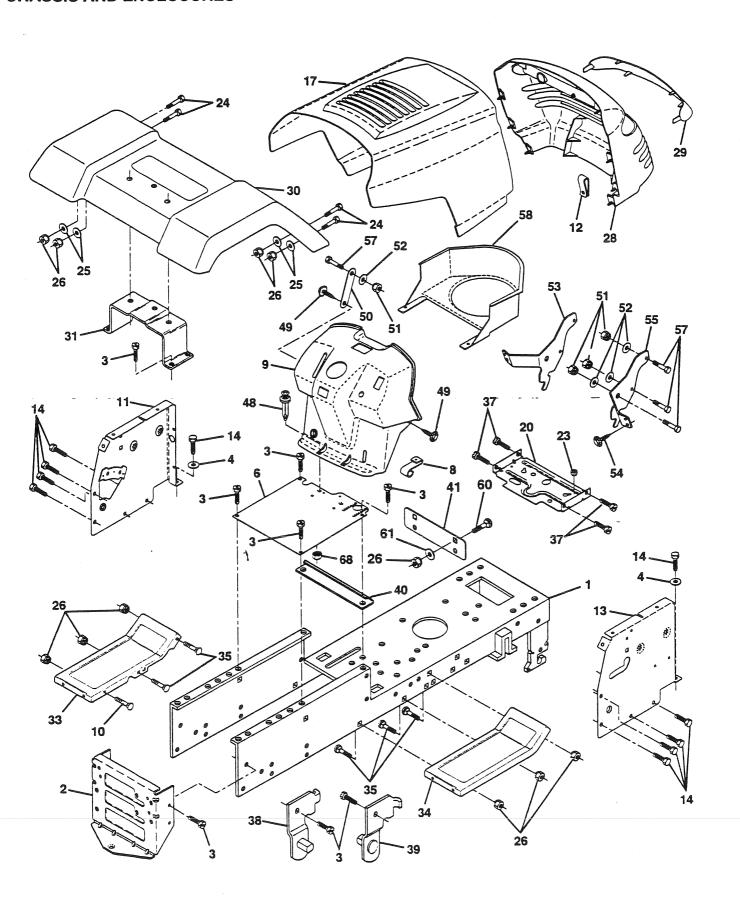


TRACTOR - MODEL NO. LT140 (HC1442C) PRODUCT NO. 954 00 27-31 ELECTRICAL

KEY NO.	PART NO.	DESCRIPTION
1234567899901245689901235689901244444444444444444444444444444444444	532124780 532146167 532108824 532124773 532121305 532140301 532124211 532141226 532122147 532108236 817021008 532140336	Battery 12 Volt 25 AMP Bolt Hex Hd 1/4-20unc X 3/4 Washer 9/32 X 5/8 X 16 Ga. Washer Lock Hvy Helical 1/4 Caps Battery 20/25/30 AMP Nut Fin Hex 1/4-20 Unc Tube Plastic 12" Case Battery Hng Mech W/lid Clamp Hose Olive Washer Lock 1/4 Nut Jam Hex 1/4-20 Unc Hamess Asm Light W/4152j Bulb Light #1156 Cable Battery 6 Ga 11" red Cable Battery 6 Ga red w/16 wire Fuse 30 AMP Auto Green Cable Ground 6 Ga 12" black Switch Plunger Nc Gray Switch Ign 4 pos w/lights Nut Ignition Cover Sw Ignition Key Ign Modleded Generic Bracket Switch Clutch Screw Tap Hex #10-24unc X 1/2 Bracket, Switch, Interlock Switch Intlk Clutch Red 4 Term Hamess Ign Hm 95LT PL Mech Bolt Blk Fin Hex 1/4 - 20 x 3/4 Cover Terminal Red Solenoid Nut Keps Hex 1/4-20 Unc Ammeter Rectangular Protection Wire Loop Hamess, Eng.

NOTE: All component dimensions given in U.S. inches. 1 inch = 25.4 mm.

TRACTOR - MODEL NO. LT140 (HC1442C) PRODUCT NO. 954 00 27-31 CHASSIS AND ENCLOSURES



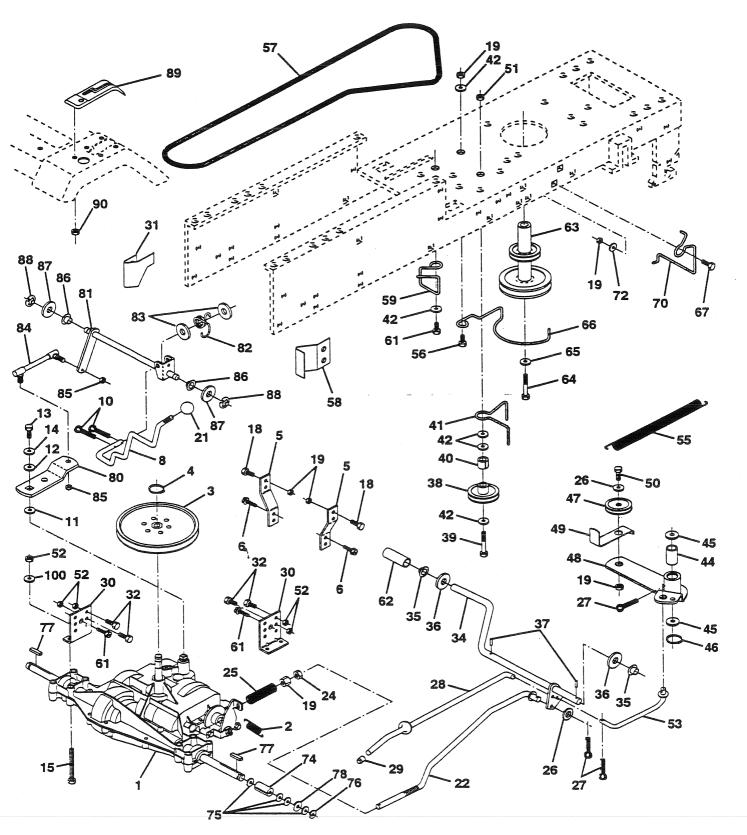
TRACTOR - MODEL NO. LT140 (HC1442C) PRODUCT NO. 954 00 27-31 CHASSIS AND ENCLOSURES

KEY NO.	PART NO.	DESCRIPTION
53 54 55 57 58 60	817490608 532144320 532145210 532124028 874780616 819131312 873800600 532140141 532140273 532143050 532139976 532147202 872110606 817490512 532139886 532139887 532139977 532139977 532139978 532139978 532138096 817490412 532142779 873800400 819091416 532144697 817030814 532144697 874780412 532140806 872140606 819171416	Chassis Weldment 11ga Drawbar, Stretch Screw Thdrol 3/8-16x3/4 Ty-tt Washer 13/32 x 3/4 x 16 Ga. Saddle LT Fender Shift Clip Insulator .406 Mtg Hole Dash Private Label Bolt Carriage 3/8-16 x 1 Panel Pnt Dash Lh Clip Tinnerman P/L Panel Dash Rh Weldment Screw Thdrol 3/8-16x1/2 Ty-tt Hood Paint Steel Private Label Plate Pnt Mtg Btry/FL Bushing Bolt Fin Hex 3/8-16unc X 1 Gr. 5 Washer 13/32 X 13/16 X 12 Ga Nut Lock Hex W/Ins 3/8-16 UNC Grille Private Label Lens Grille Private Label Lens Grille Private Label Fender Pnt Bracket Pnt Support Fender Footrest Pnt Lh Footrest Pnt Rh Bolt Rdhd Sht Sqnk 3/8-16 X3/4 Screw Thdrol 5/16-18 X3/4 Bracket, Asm. Pivot, L.H., Mower Rear Bracket, Asm. Pivot, R.H., Mower Rear Spacer Fender Lt Plate Extension Fender Lt Rivet Push Plate D Plastic Blk Screw Hexwsh. Thdrol 1/4-20 x 3/4 Brace Nut Lock Hex W/Ins 1/4-20 Washer 9/32 x 7/8 x 16 Ga. Bracket Gille Lh Screw Lock Spider #8 x 7/8 Bracket, Grill Rh Screw Hex 1/4-20 x 3/4 Air Duct P/L Bolt Carriage 3/8-16 x 3/4 Washer 17/32 x 7/8 x 16 Ga. Nut Keps Hex 1/4-20 Unc Plug Button

NOTE: All component dimensions given in U.S. inches. 1 inch = 25.4 mm

TRACTOR - MODEL NO. LT140 (HC1442C) PRODUCT NO. 954 00 27-31

DRIVE

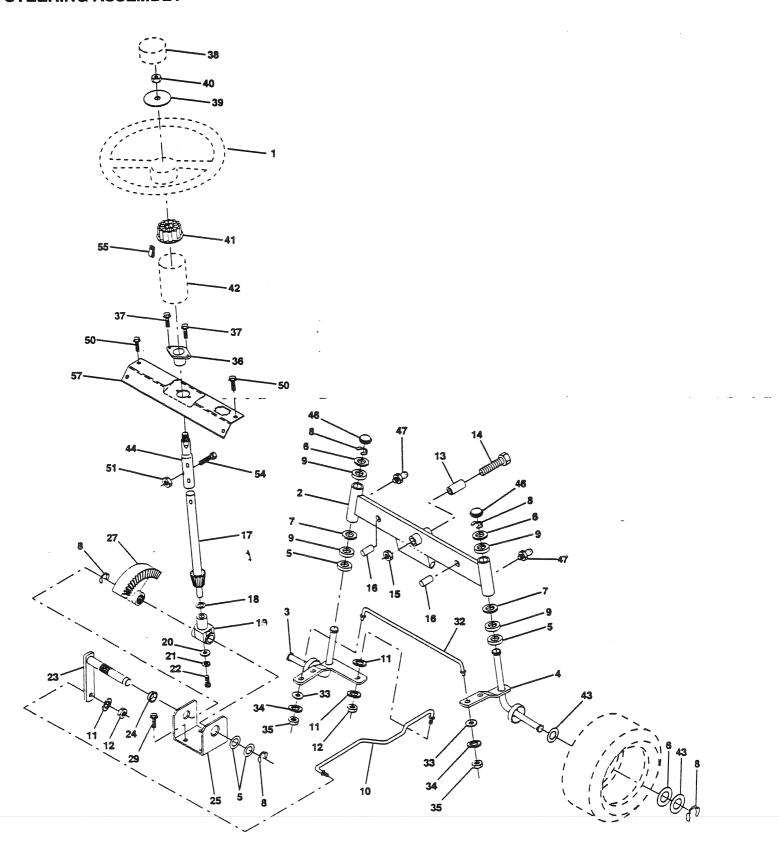


TRACTOR - MODEL NO. LT140 (HC1442C) PRODUCT NO. 954 00 27-31

DRIVE

KEY NO.	PART NO.	DESCRIPTION	PART NO.	DESCRIPTION
123456801123458191 22456789012456789041244567	532145605 532146682 532123666 812000028 532121520 817490512 532141003 876020416 532105701 819151216 874550412 810040400 874780544 874780616 873800600 532121274 532130804 873350600 532121274 532130807 532130807 532130807 53212424 532145204 532145204 53212424 53212424 53212424 53212424 532124963 532124963 532124965 532109070 819131312 532105706 532110812 812000039 532127783	Transaxle 6sp Dana 4360-96 Spring Return Brake T/a Zinc Pulley Transaxle 18"tires Ring Retainer # 5100-62 Strap Torque 30 Degrees Screw Thdrol 5/16-18 X 3/4 TYT Rod Shifter Pin Cotter 1/8 X 1 Cad Washer Plate Shf 388 Sq Hole Washer 15/32 X 3/4 X 16 Ga Bolt 1/4-28 Unf Gr 8 W/Patch Washer Lock Hvy Helical 1/4 Bolt Fin Hex 5/16-18uncx 2 3/4 Bolt Fin Hex 3/8-16unc X 1 Gr. 5 Nut Lock 3/8-16 Unc Knob Duckhead1/2-13 Plstc Thds Blk Rod Brake Blk Zinc 26 840 Nut Hex Jam 3/8-16 Unc Spring Rod Brake 2 00 Zinc Washer 13/32 X 13/16 X 16 Ga Pin Cotter 1/8 X 3/4 Cad Rod Brake Parking LT/YT Cap Brake Parking Black Bracket Mtg Transaxle Keeper Belt LH LT 14 Ga Bolt Hex Hd 5/16-18unc X 3/4 Shaft Asm Pedal Foot 1 930 Bearing Nylon Blk 629 Id Washer 21/32 X 1 X 16 Ga Pin Roll 3/16 X 1" Pulley Idler Flat 1 Bolt Fin Hex 3/8-16unc X 2-3/4 Spacer Split 395 X 59 Bzp Keeper Belt Retainer Washer 13/32 X 13/16 X 12 Ga Bearing Nyl 503 X 628 X 1 25 Washer Hardened Ring Klip #t5304-50 Pulley Idler V Groove Plastic	532123789 532123205 874760624 873680600 873680500 532105710 532105709 874760620 532130801 532127274 532140312 817490612 532124872 532140186 532138885 810040700 532129921 874760616 532134683 819132012 532109502 532121749 812000001 532123583 532121748 532131487 532136933 532121748 532131487 532136933 532121748 53213183 873530400 532071208 819212016 812000008 532139964 532139964 532139964 532134346 819111216	Bellcrank Asm Clutch Retainer Belt Style Spring Bolt Hex Hd 3/8-16unc X 1-1/2 Nut Crownlock 3/8-16 Unc Nut Crownlock 5/16-18 Unc Link Clutch 7 66 Spring Return Clutch 6 75 Bolt Fin Hx 3/8-16 X 1/4 V-Belt Ground Drive 95 25 42" Keeper Belt RH LT Pnt/zinc 16g Keeper Belt Span Ctr Screw Thdrol 3/8-16x3/4 Ty-tt Cover Pedal Blk Round Engine Pulley LT/YT Bolt Hex Washer Lock Hvy Hlcl Spr 7/16 Keeper Belt Engine LH LT Bolt Hex Head 3/8-16 x 1 Guide Belt Mower Drive RH Washer 13/32 X 1-1/4 X 12 Ga Spacer Split Washer 25/32 X 1 1/4 X 16 Ga E-ring #5133-75 Key Square 2 0 X 1845/ 1865 Washer 25/32 X 1-5/8 X 16 Ga Arm Shift Transaxle Shaft Asm Cross 20"t 42"deck Spring Torsion T/a Washer 17/32 X 3/4 X 16 Ga Rod Shift Adj Tie Nut Nylock 1/4 - 28 Bushing Rod Strg 629/632 Id Washer 21/32 X 1-1/4 X 16 Ga Ring Klip #5304-62 Console Shift 6sp LT Nut Self-thd Wsh-hd 1/4 Zinc Washer 11/32 X 3/4 X 16 Ga. ent dimensions given in U.S. inches

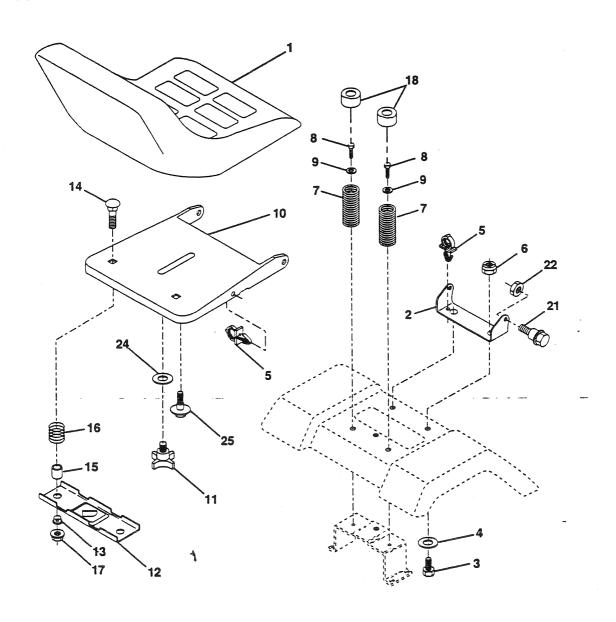
TRACTOR - MODEL NO. LT140 (HC1442C) PRODUCT NO. 954 00 27-31 STEERING ASSEMBLY



TRACTOR - MODEL NO. LT140 (HC1442C) PRODUCT NO. 954 00 27-31 STEERING ASSEMBLY

KEY PAR'	DESCRIPTION	
NO. NO. 1 5321214 2 5321420 3 5321352 4 5321352 5 5321249 6 5321217 7 8192720 8 8120000 9 5321249 10 5321304 11 8100406 12 8736106 13 5321104 14 8740110 15 8739010 16 5321326 17 5321401 18 5320570 19 5321240 20 5321240 20 5321266 21 8100404 22 8710704 23 5321275 24 5321098 25 5321240 27 5321368 29 8174906 32 5321399 33 8191112 34 8100405 35 8738105 36 5321028 37 8174310 38 5321247 41 5321048 40 5321247 41 5321048 42 5321402	Wheel Steering Auto Blk Axle Asm Fr LT W/gzks 38/42 Spindle Asm LH Spindle Asm RH Bearing Race Thrust Harden Washer 25/32 X 1-5/8 X 16 Ga Washer 27/32 X 1-1/4 X 16 Ga Ring Klip #t5304-75 Bearing Col Strg Blk Link Drag Sol Ball Jt 20 064 Washer Lock Hvy Hlcl Spr 3/8 Nut Fin Hex 3/8-24 Unf Spacer Bearing Axle Front Bolt Hex 5/8-11 Unc X 3-1/2 Nut Lock Flange 5/8-11 Unc Pin Axle 5/8 X 1 55/1 54 Lg Shaft Asm Strg Private Label Washer Thrust 515x 750x 033 Support Shaft Washer Shim 1/4 X 5/8 X 062 Washer Lock Hvy Helical 1/4 Screw Hex Socket 1/4-20 X 5/8 Shaft Asm Pittman Nyliner Snap In Bracket Steering Gear Sector Screw Thdrol 3/8-16x3/4 Ty-tt Rod Tie BJ Solid 19 75 Mech Washer 11/32 x 3/4 x 16 Ga. Washer Lock Hvy Hlcl Spr 5/16 Ga Locknut 5/16-24 UNF Bushing Strg Screw Slftp #10-16 X 1/2 Ty-b Insert Cap Strg Wh Au Washer 13/32 X 2-3/8 X 8 Ga Nut Lock Center 3/8-24unf Adaptor Wheel Strg 640/ 635id Boot Steering Shaft	
41 5321048 42 5321402	20 Adaptor Wheel Strg 640/ 635id 16 Boot Steering Shaft	
43 5321217 44 5321401 46 5321212	71 Shaft Extention Steering	
47 5321212 47 5321212 50 8174904 51 8738005 54 8747805 55 5321402 57 5321401	Fitting Grease Screw Hex Wsh Thdrol 1/4-20 x 3/4 Nut Lock Hex w/Ins 5/16-18 Bolt Fin Hex 5/16-18 Unc x 1-1/4 Clip Tinnerman Support Shaft Steering	•

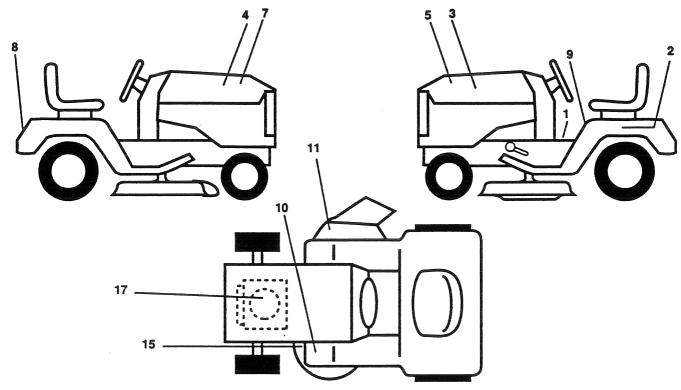
TRACTOR - MODEL NO. LT140 (HC1442C) PRODUCT NO. 954 00 27-31 SEAT ASSEMBLY



	PART NO.	DESCRIPTION		PART NO.	DESCRIPTION
1 2 3 4 5 6 7 8 9 10 11	532127428 532140551 874760616 819131610 532145006 873800600 532124181 817490616 819131614 532140552 532120068	Seat V450 Blk/blk Std Bracket Pivot Seat 8 720 Bolt Fin Hex 3/8-16unc X 1 Washer 13/32 X 1 X 10 Ga Clip Push-In Nut Lock 3/8-16 Unc Spring Seat Cprsn 2 250 Blk Zi Screw Thdrol 3/8-16 X 1 Ty-tt Washer 13/32 X 1 X 14 Ga. Pan Seat Knob Seat 1/2-13 UNC Blk	12 13 14 15 16 17 18 21 22 24 25 NOT	532121248 872050411 532134300 532121250 532123976 532124238 532139888 873800500 819171912 532127018	Bracket Mounting Switch Bushing Snap Blk Nyl 50 ld Bolt Rdhd Sht Nk 1/4-20x1-3/8 Spacer Split 28x 96 Yel Zinc Spring Cprsn 1 27 Blk Pnt Nut Lock 1/4 Lge Fig Gr 5 Zinc Cap Spring Seat Bolt Shoulder 5/16-18 Unc Blkz Nut Hex Lock W/Ins 5/16-18 Washer 17/32 X 1-3/16 X 12 Ga. Bolt Shoulder 5/16-18 X 62 ent dimensions given in U.S. inches. 4 mm
				1 111011 - 20.	7 111111

TRACTOR - MODEL NO. LT140 (HC1442C) PRODUCT NO. 954 00 27-31

DECALS



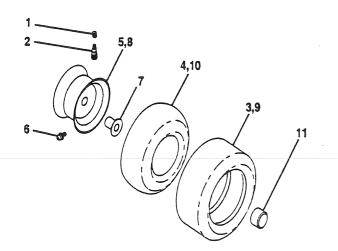
KEY NO.	PART NO.	DESCRIPTION
1	532140820	Decal Instruction Dash Eng/fr
2	532121549	Decal Caution Battery Fr/ger
3	532143608	Decal Hood LH
4	532143609	Decal Hood RH
5	532143959	Decal Ins Hd LH
7	532143958	Decal Ins Hd RH
8	532131582	Decal Fender Logo
9	532133795	Decal Caution Fender Eng/fr
10	532101892	Decal Clutch/brake Eng/fr
11	532137259	Decal Warning Multi-Language

KEY NO.	PART NO.	DESCRIPTION
15 17	532136832 532140014 532138311	Decal V-Belt Schematic Decal HP Engine Decal Handle Lft Height Adjust
• •	532146189 532146190	Manual Owner's (English) Manual Owner's (French)

Available accessories not included with tractor.

	LBD48	42" Snow Blade
	LSB42	40" Snow Thrower
	LC05	33lb. Wheel Wts. (Pair)
	LC06	Tire Chains (20 x 10 x 8)
• •	C42	Grass Catcher for 42"

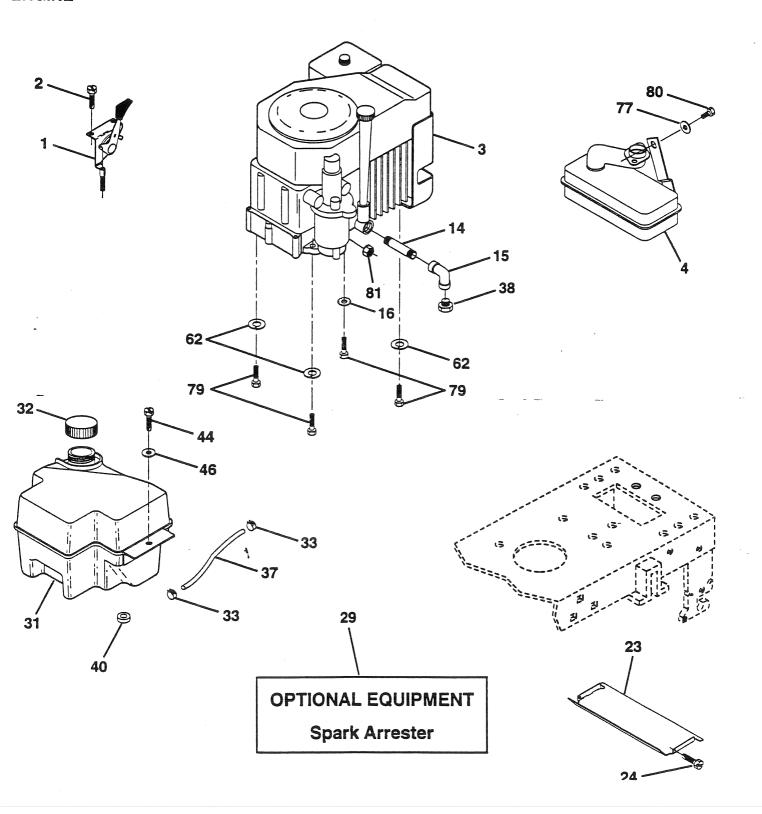
WHEELS & TIRES



KEY NO.	PART NO.	DESCRIPTION
1	532059192	Cap Valve Tire
2	532065139	Stem Valve
3	532106222	Tire F Ts 15 X 6 0 - 6 Service
4	532059904	Tube Front (Service Item Only)
5	532141446	Rim Asm 6"front White Service
6	532124957	Fitting Grease (Front Wheel Only)
7	532124959	Bearing Flange (Front Wheel Only)
8	532141447	Rim Asm 8"rear White Service
9	532122082	Tire R Ts 20-10 x 8 C Service
10	532124926	Tube Rear (Service Item Only)
11	532104757	Cap Axie Bik 1 50 X 1 00
	144334	Sealant, Tire (10 oz. Tube)
NOT	F. All	and dimensions sixon in LLC inches

NOTE: All component dimensions given in U.S. inches 1 inch = 25.4 mm

TRACTOR - MODEL NO. LT140 (HC1442C) PRODUCT NO. 954 00 27-31 ENGINE



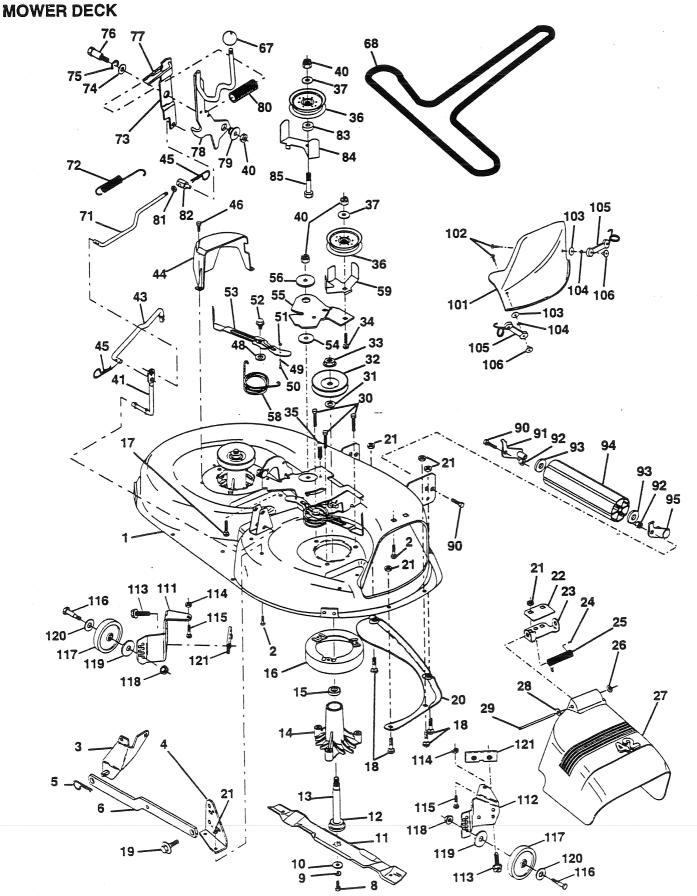
_ _

TRACTOR - MODEL NO. LT140 (HC1442C) PRODUCT NO. 954 00 27-31

ENGINE

KEY NO.	PART NO.	DESCRIPTION
1 2 3	532141296 817720410	Control Th/ch 27 LH Flag Screw Hex Thd Cut 1/4-20x5/8 T Engine Koh 15HP Cmd_L D V w/FP, Model No. CV155
4 14 15	532137350 813280328 813200300	Muffler LT Koh 12.5/15HP Nipple Pipe 3/8 Npt X 3-1/2 Elbow Std 90 Degree 3/8-18 Npt
16 23 24 29	811050500 532128953 817021008 532137180	Washer Lock Ext Tooth 5/16 Shield Heat Browning LT/YT Screw Tap Hex #10-24unc X 1/2 Kit Spark Arrestor (Flat Scm)
31 32 33	532140280 532140527 532123487	Tank Fuel Front 2 00 Cap Asm Fuel w/sym Vented Clamp Hose Black Line Fuel 20"
37 38 40	532137040 532124028	Plug Oil Drain (Order From Engine Manufacturer) Bushing Snap Nyl Blk Fuel Line
44 46 62	817490412 819091416 810040500	Screw Hexwsh Thdrol 1/4-20x3/4 Washer 9/32 X 7/8 X 16 Ga Washer Lock Hvy Hlcl Spr 5/16 Washer 5/16 X 3/4 X 16 Ga.
77 79 80 81	819101216 532125398 874760508 873510400	Bolt Hex Bolt Hex Hd 5/16-18 X 1/2 Nut Keps Hex 1/4-20 unc

TRACTOR - MODEL NO. LT140 (HC1442C) PRODUCT NO. 954 00 27-31

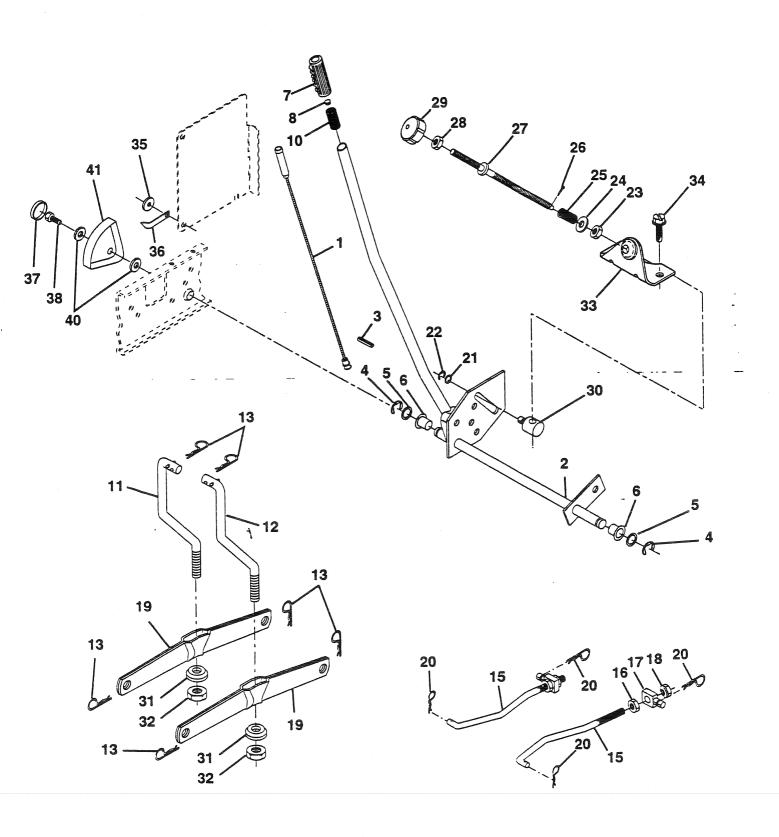


TRACTOR - MODEL NO. LT140 (HC1442C) PRODUCT NO. 954 00 27-31 MOWER DECK

KEY NO.	PART NO.	DESCRIPTION	KEY NO.	PART NO.	DESCRIPTION
NO. 1 2 3 4 5 6 8 9 10 11 12 13 14 15 6 17 18 19 20 12 22 22 22 20 31 32 33 33	NO. 532144393 872140506 532138017 532138440 532124670 532130832 532850857 810030600 532140296 532134149 532129895 532137645 532128774 532110485 532140329 872110610 872140505 532132827 532136888 873680500 532134753 532131267 532137267 532130968 819111016 532131491 532137266 872110614 532137266 872110614 532137266 872110614 532137266 872110614 532137266 872110614 532137266 872110614 532137266 872110614 532137266 872110614 532137266 872110614 532137266 872110614 532133940 532133940 532133940 532133940 532133940 532133940 5321339888 532131845	DESCRIPTION Deck Asm MWR 42"weldment Bolt Rdhd Sqnk 5/16-18unc X3/4 Bracket Asm Fr Sway Bar 38/42 Bracket Asm Deck 42"sway Bar Retainer Spring Arm Suspension Rear Bolt 3/8 - 24 X 1.25 Gr 8 Washer Lock Hvy 3/8 Washer Hard Blade Mower Vented Blade Mower Mulching 42" Bearing Ball #6024 (Mandrel) Shaft Asm W/lower Bearing Housing Mandrel Vented Bearing Ball Mandrel Stripper Mower Vented Bolt Rdhd Sqnk 3/8-16 X 1-1/4 Bolt Rdhd Sqnk 5/16-18 X 5/8 Bolt Shoulder Baffle Vortex 42 Nut Crownlock 5/16-18 UNC Stiffener Bracket 42"deck Bracket Deflector Mower 42" Cap Sleeve 80x 112 Blk Mower Spring Torsion Deflector 2 52 Nut Push Phos & Oil Shield Deflector Mower 42" Blk Washer 11/32 X 5/8 X 16 Ga Rod Hinge 42"6 75 Wlg Screw Thdrol Hex Head Zinc Mwr Washer Spacer Mower Vented Pulley Mandrel 42" Nut 9/16 Toplock Fing Oil Dip Bolt Rdhd 3/8-16uncx1-3/4 Gr5 Fastner Christmas Tree Pulley Idler Flat 3 060 Washer 13/32 X 13/16 X 16 Nut Crownlock 3/8-16 UNC Rod Pivot W/nibs Rod Clutch Secondary W/nibs Guard Mandrel LH Black Spring Retainer 1" Zinc/cad Screw Hex Thd Cut 1/4-20x5/8 T Washer Hardened Smaller Roller Asm Cam Follower 42"dec Bolt Shlour 10-24 Zinc Gr 5 42" Nut Lock #10-24 Unc Bolt Shoulder 5/16-18 Unc Blkz Arm Asm Pad Brake Washer Hardened Arm Idler 42"mower LT/YT	NO. 59 67 68 71 72 73 74 75 76 77 78 80 81 82 83 84 85 90 91 102 103 104 105 116 117 118 119 120 121	NO. 532141043 532106933 532144200 532142427 532131870 532127847 532121748 812000029 532128903 532127845 532140179 532127498 532128759 873350600 532142028 53214028 5321440620 874760616 532132274 873800600 819171416 532132274 873800600 819171416 532132274 873800600 819171416 532132273 532136420 871161010 819061216 810071000 532130758 532125004 532132262 817490512 873510500 872110504 532124842 532105455 873930600 819121414 819171512 532143723 532130794 532145411	Guard TUV Idler Knob Rd 1/2-13 Plstc Thds Blk V-Belt Mower 42" Rod Clutch Primary 38/42 Spring Return Arm Clutch Secondary Washer 25/32 X 1-5/8 X 16 Ga Ring Klip #t5304-75 Bolt Shoulder 3/8-16 Unc 1 44 Keeper Spring 4 000 Arm Asm Clutch Primary Bushing 747 Od X 794 Lg Brass Spring Clutch Mower 2 750 Zinc Nut Hex Jam 3/8-16 Trunnion Adj 94 Washer Sintered Keeper Belt Idler Fixed Bolt Carriage 3/8-16 x 2-1/2 Gr.5 Bolt Fin Hex 3/8-16 UNC x 1 Bracket Asm Noseroller LH Nut Lock Hex W/Ins 3/8-16 Unc
56 58	532122052 532140086	Spacer Retainer Pm Mower Spring Torsion Brakes		1 inch = 2	25.4 mm

REPAIR PARTS

TRACTOR - MODEL NO. LT140 (HC1442C) PRODUCT NO. 954 00 27-31 MOWER LIFT



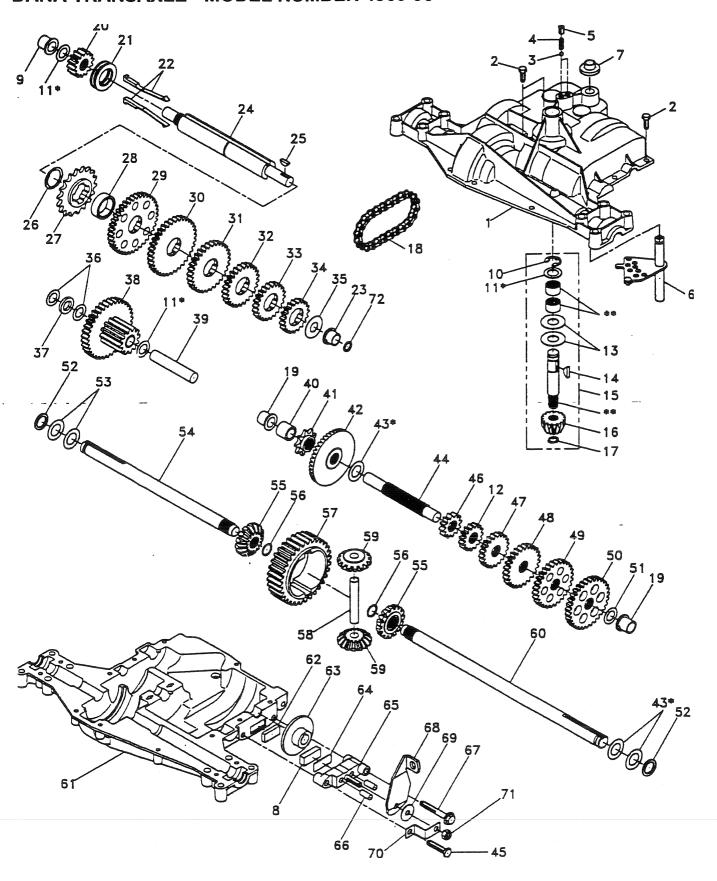
TRACTOR - MODEL NO. LT140 (HC1442C) PRODUCT NO. 954 00 27-31

MOWER LIFT

KEY NO.	PART NO.	DESCRIPTION
1234567801123567890122345678903123345678041	532136973 532140278 532138284 812000002 819211621 532120183 532129413 532124526 532122512 532139865 532139866 532124670 532127218 873350800 532130171 873800800 532139868 532124660 819151216 812000037 532110807 819131016 532124874 876020308 532124874 876020308 532126971 873350600 532138057 532110810 532140302 873540600 532140168 817490608 532123935 817490512 819112410 532123934	Wire Asm Inner W/plunger 17 32 Shaft Asm Lift LH Inf Hgt P/L Pin Groove 1 500 Zinc E Ring #5133-62 Washer 21/32 X 1 X 21 Ga Bearing Nylon Blk 629 ld Grip Handle Bicycle Matte Blk Button Plunger Black Spring Cprsn 3 750 Oiled Link Lift LH Link Lift RH Retainer Spring Link Front Nut Jam Hex 1/2-13 Unc Trunnion Blk Zinc Nut Lock W/wsh 1/2-13unc Arm Suspension Rear Retainer Spring Washer 15/32 X 3/4 X 16 Ga Ring Klip #t5304-37 Nut Special Washer 13/32 X 5/8 X 16 Ga Spring 2-1/8" Pin Cotter 3/32 X 1/2 Rod Adj Lift Zinc 7 49 Wrk Lg Nut Hex Jam 3/8-16 Unc Knob Inf 3/8-16 Unc Blk W/sym Trunnion Dp Stop Dbl Thds PLT Bearing pvt. Lift Sphencal Nut Crownlock 3/8-24 Bracket Stop Inf Hgt Screw Thdtol 3/8-16 x 1/2 Ty-tt Washer Nylon .44 x .75 x 032 Pointer pnt height ind. Plug hole Blk 1.485/1.515 Dia Screw Thdrol 5/16-18 X 3/4 Washer 11/32 x 1-1/2 10 Ga Scale Ind. Hieght Black

NOTE: All component dimensions given in U.S. inches 1 inch = 25.4 mm

TRACTOR - MODEL NO. LT140 (HC1442C) PRODUCT NO. 954 00 27-31 DANA TRANSAXLE - MODEL NUMBER 4360-96



TRACTOR - MODEL NO. LT140 (HC1442C) PRODUCT NO. 954 00 27-31 DANA TRANSAXLE - MODEL NUMBER 4360-96

KEY NO.	PART NO.	DESCRIPTION	KEY NO.	PART NO.	DESCRIPTION
1	132671	Housing, Upper		124639X	Shaft, Idler
2	2274J	Screw, Tapping, Large		120472X	Spacer .633 x .87 x .755
		1/4-20 x .734		105928X	Sprocket, 9 Teeth
3	134400	Ball, Detent		106605X	Gear, Bevel, 42 Teeth Assembly, Kit, Shim, .750 Shaft
4	105904X	Spring, Detent		134394 120473X	Shaft, Drive
5	105905X	Screw, Set	44 45	120473X 106596X	Screw, Tapping, Large
6	138235	Kit, Shifter Assembly	45	1005907	5/16-18 x 1.44
7	134399	Boot, Shifter	46	142678	Gear, Spur, 12 Teeth
8	120951X	Puck, Friction Bearing, Flange	47	120407X	Gear, Spur, 20 Teeth
9	148266 2225J	Ring, Retaining	48	106589X	Gear, Spur, 25 Teeth
10 11	134793	Assembly, Kit, Shim, .625 Shaft		120408X	Gear, Spur, 28 Teeth
12	143679	Gear, Spur, 15 Teeth	50	105937X	Gear, Spur, 31 Teeth
13	120415X	Washer, Plain .632 x 1.38 x .046	51	2226J	Washer, Plain .632 x 1.00 x .060
14	142674	Key, Woodruff, #9	52	134401	Washer, Neoprene
15	106846X	Assembly, Kit, Input Shaft		2264J	Washer, Plain .758 x 1.25 x .031
16	106095X	Pinion, Bevel, 14 Teeth	54	120474X	Axle, L.H.
17	105909X	Ring, Retaining	55	110081X	Gear, Miter, 15 Teeth
18	105910X	Chain, 24 Pitches	56	105941X	Ring, Retaining
19	105911X	Bearing, Flange	57	110071X	Gear, Spur, 32 Teeth
20	142675	Gear, Spur, 14 Teeth	58	120952X	Shaft, Cross
21	148267	Collar, Clutch	59	110082X	Gear, Miter, 15 Teeth
22	138237	Assembly, Kit, Clutch Keys		120475X	Axle, R.H. Housing, Lower
23	148268	Bearing, Flange	61 62	142680 120961X	Puck, Friction
24	142676	Shaft, Intermediate	63	7294J	Disc, Brake
25	2244J	Key, Woodruff, #61	64	108989X	Spacer
26	105916X	Ring, Retaining	65	120953X	Jaw, Brake
27	120470X	Sprocket, 18 Teeth Spacer	66	120954X	Pin. Dowel
28	110070X 142677	Gear, Spur, 37 Teeth	67	134799	Screw, Tapping 5/16-18 x 2.25
29 30	142681	Gear, Spur, 35 Teeth	68	138244	Lever, Actuating
31	124644X	Gear, Spur, 30 Teeth	69	108996X	Washer, Plain .321 x 1.00 x .055
32	108980X	Gear, Spur, 25 Teeth			Bracket, Anti-Rotation
33	120406X	Gear, Spur, 22 Teeth	71	73810500	Locknut 5/16-24
34	134796	Gear, Spur, 19 Teeth	72	148269	Seal, Oil
35	105925X	Washer, Plain .640 x 1.37 x .061	73	120416X	Grease
36	2232J	Washer, Plain .632 x 1.00 x .026			
37		Spacer .630 x 1.00 x .169			the section of the inches
38	110079X	Assembly, Gear, Combination,	TOM		ent dimensions given in U.S. inches
		12 Teeth and 35 Teeth		1 inch = 25	.4 mm